Heat of formation / enthalpy of formation! $-20.6 \quad 0 \quad -285.8 \quad -296.8 \quad] \Delta H_F^0, kJ/mo/$ $2 H_2S(g) + 3 O_2(g) \longrightarrow 2 H_2O(l) + 2 SO_2(g) \quad (Data from Appendix G!)$

What is the enthalpy change at standard conditions when 25.0 grams of hydrogen sulfide gas is reacted?

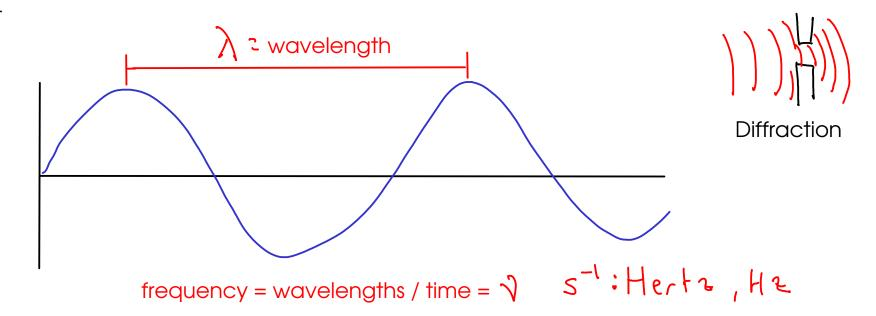
Use Hess's Law to calcluate the enthalpy change of the reaction as written above.

$$\Delta H = \sum OHF, products - \sum OHF, reactants$$

 $2(-265.8) + 2(-296.8) - 2(-20.6) - 3(0) = -1124 KJ$
 $2H_2S(g) + 3O_2(g) \rightarrow 2H_2O(l) + 2SO_2(g); \Delta H = -1124 KJ$

- 1) Convert 25.0 grams of hydrogen sulfide to moles. Use FORMULA WEIGHT.
- 2) Convert mols of hydrogen sulfide to enthalpy change. Use THERMOCHEMICAL EQUATION (that we just finished with Hess's Law)

LIGHT



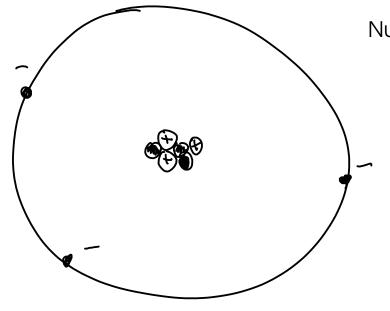
- Light has properties of WAVES such as DIFFRACTION (it bends around small obstructions).
- Einstein noted that viewing light as a particle that carried an energy proportional to the FREQUENCY could explain the PHOTOELECTRIC EFFECT!

Ephoton =
$$\frac{1}{2}$$
 Planck's constant: 6.63 x 10⁻³⁴ J-s

photon = particle or packet of light

(The photoelectric effect is the emission of electrons from a metal caused by exposure to light. Einstein discovered that if the light were not of the correct FREQUENCY, increasing the INTENSITY of the light would not cause electron emission. He concluded that individual photons must have enough energy to excite an electron - i.e. they must have the appropriate frequency.)

The photoelectric effect and Einstein's ideas about the energy content of light led us to discover a new model for the atom! How? Let's start with the nuclear model:



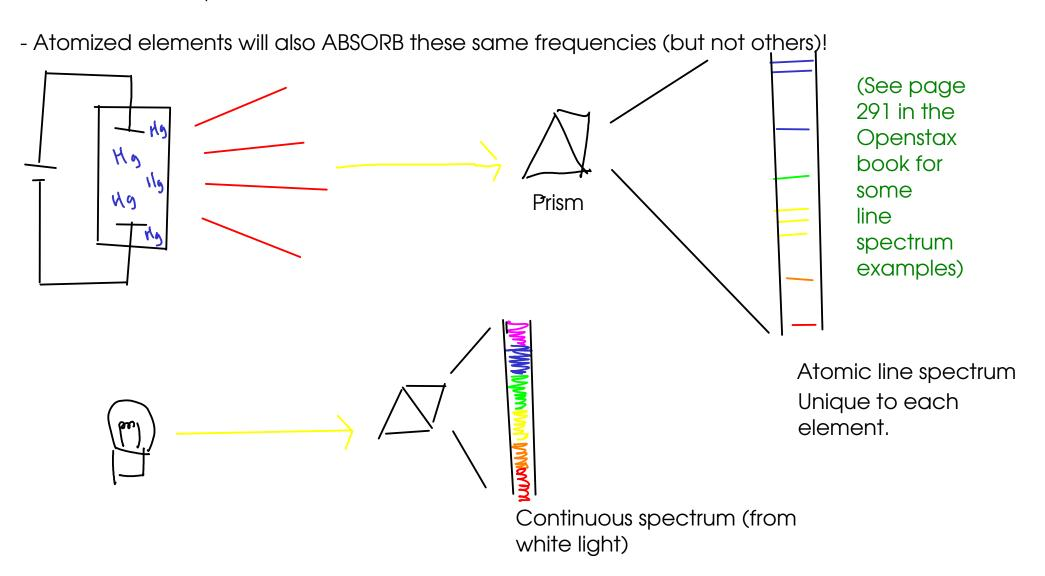
Nuclear model:

- Protons and neutrons in a dense NUCLEUS at center of atom
- Electrons in a diffuse (mostly empty)
 ELECTRON CLOUD surrounding
 NUCLEUS.

... so what's wrong with the nuclear model? Among other things, it doesn't explain ...

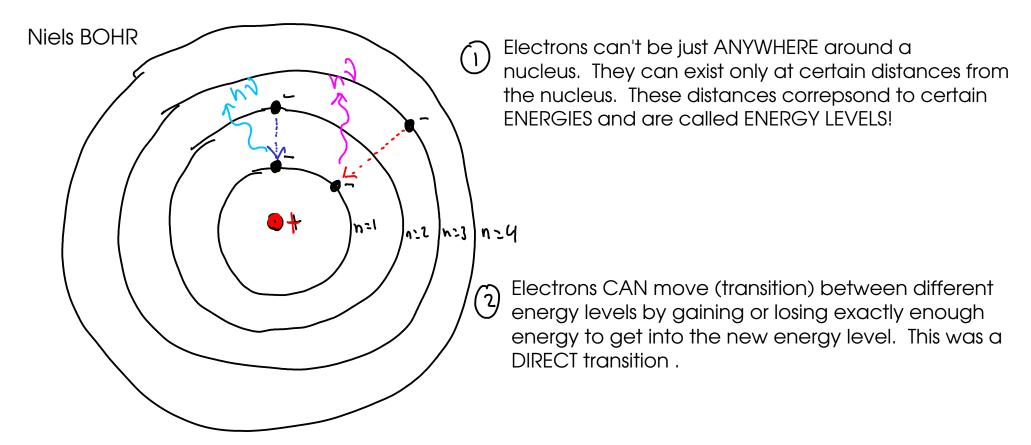
ATOMIC LINE SPECTRA

- if you take element and ATOMIZE it, if excited by energy it will emit light at unique frequencies. The set of emitted frequencies is called an ATOMIC LINE SPECTRUM.



... so, why don't atoms by themselves emit continuous spectra like a flashlight would?

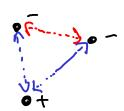
- The regular patterns of emission and absorption of light by atoms suggest that the electron cloud has some sort of regular structure. The specific frequencies of light emitted and abosrbed relate to specific values of ENERGY in the electron cloud.



Bohr's model was the first proposal that predicted the existence of atomic line spectra, and it exactly predicted the spectra of hydrogen and "hydrogen-like" (i.e. one-electron) species.

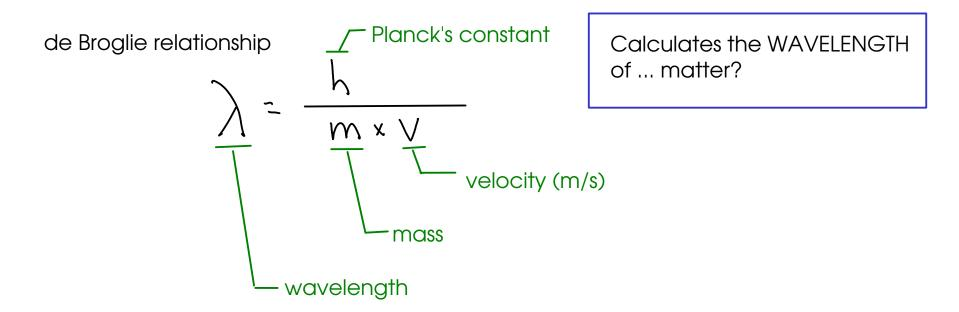
The spectra were "off" for multi-electron atoms.





Multi-electron atoms have interactions between electrons, not just interactions between electrons and nucleus!

- The additional interactions in multi-electron atoms introduced added complexity to the model of the atom! Bohr's model was too simple.
- Improvements in Bohr's model came from treating electrons as WAVES.



... for very large particles, the wavelength is very small.

Quantum mechanics treats the electrons as waves and models THAT behavior!

- To describe the electrons, we use WAVEFUNCTIONs which are mathematical descriptions of the behavior or electrons.
- The wavefunction describes the probability of finding an electron in a given space
- For larger objects, the wave behavior isn't very important and quantum mechanics becomes traditional Newtonian physics.

When we talk about describing electrons ... we will talk about the PARAMETERS that go into this WAVEFUNCTION ... without doing the actual math.

- There are FOUR of these parameters. (the Bohr model had only one!)
- The parameters are called "quantum numbers"
 - (1) Principal quantum number
 - (1) Angular momentum quantum number
 - 3 Magnetic quantum number
 - (4)Spin quantum number