Our classroom experiment: Results

Mass	(g)
------	-----

wass (g)
7.3018
7.4310
7.3013
7.3077
7.3073
7.3033
7.3410
7.3050
7.2939
7.3010
7.3020
7.3047
7.3675
7.3777
7.3027
7.3860
7.3136

124.5475 g 17

Number pts= 17 Average 7.326323529 g

Sum of pts=

Overall average

Certain.

Little to no
variation
expected.

Same almost
every time

Vary by about
+/- 1

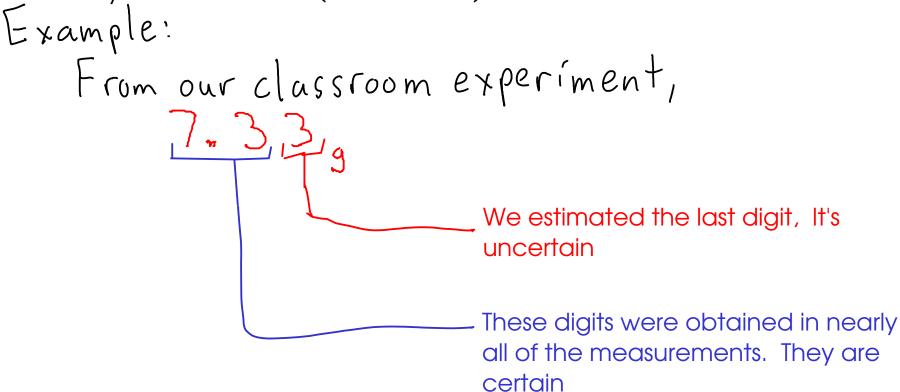
When reading measurements from a scale, record all CERTAIN digits and one UNCERTAIN (or estimated) digit.

When reading a digital scale, include all digits reported by the device.

Significant figures

SIGNIFICANT FIGURES are a way to indicate the amount of uncertainty in a measurement.

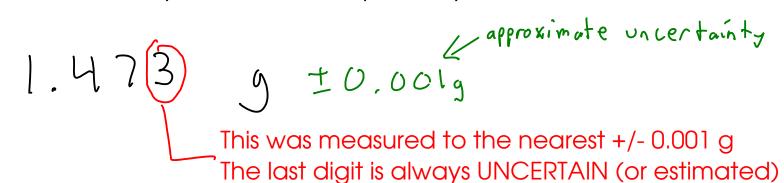
The significant figures in a measurement are all of the CERTAIN DIGITS plus one and only one UNCERTAIN (or estimated) DIGIT



This is a THREE SIGNIFICANT FIGURE measurement!

Determining significant figures

When you read a measurement that someone has written using the significant figures convention, you can tell how precisely that measurement was made.



$$21 m \pm 1m$$

$$2 \text{ 1m} \qquad \frac{\text{Some other examples}}{3.2076g}$$

$$3.2076g \pm 0.0001g$$

$$27.26 \text{ kg} \pm 0.01 \text{ kg}$$

$$27.3m \pm 0.1m$$

A small problem

The number ZERO has several uses. It may be a measured number, but it may also be a mere "placeholder" that wasn't measured at all!

So how do we tell a measured zero from a placeholder? There are a few ways:

1: BEGINNING ZEROS: Beginning zeros are NEVER considered

significant.

This zero merely indicates that there is a decimal point coming up!

These zeros are placeholders. They'll disappear if you change the UNITS of this number!

None of these zeros are considered significant

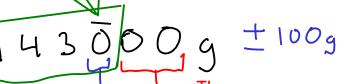
- 2: END ZEROS are sometimes considered significant. They are significant if
 - there is a WRITTEN decimal point in the number
 - there is another written indicator that the zero is significant. Usually this is a line drawn over or under the last zero that is significant!



This zero IS considered significant. There's a written decimal.



These zeros ARE NOT considered significant (no written decimal, and no other indication that the zeros are significant)



These zeros are not significant.

This zero IS significant. It's marked.

$$\frac{1200000 \, \text{km}}{4} = \frac{100 \, \text{km}}{3} = \frac{1350 \, \text{ms}}{3} = \frac{100 \, \text{ms}}{3} =$$

$$\frac{1350}{3}$$
 ms $\frac{1}{3}$ ms

(Number of significant figures is indicated in RED below each measurement. Significant digits are UNDERLINED.)

(Approximate uncertainty in each of these measurements is indicated in GREEN after each one.)

Calculations with measurements

When you calculate something using measured numbers., you should try to make sure the ANSWER reflects the quality of the data used to make the calculation.

An ANSWER is only as good as the POOREST measurement that went into finding that answer!

How should we report this answer? How much uncertainty is in this answer?

- ★ If you add an uncertain number to either a certain or an uncertain number, then the result is uncertain!
- ★ If you add certain numbers together, the result is certain!

For addition and subtraction, round FINAL ANSWERS to the same number of decimal places as the measurement with the fewest decimal places. This will give an answer that indicates the proper amount of uncertainty.

For multiplication and division, round FINAL ANSWERS to the same number of SIGNIFICANT FIGURES as the measurement with the fewest SIGNIFICANT FIGURES!

$$\frac{4}{15.62} \times 0.0\underline{667} \times \underline{35.0} = 36.46489$$

How should we report this answer?

$$\frac{3}{25.4} \times 0.00023 \times \frac{5}{15.201} = 0.088804242$$

How should we report this answer?

We need to round to TWO significant figures here, but the beginning zeroes are not counted as significant figures. The first significant figure is the first "8"...