## **Examples:**

### Polar?

- \* POLAR BONDS? YES. Large electronegativity difference beween C and F.
- \* GEOMETRY? Tetrahedral. All these bonds are arranged symmetrically around the carbon, so electrons can't be pulled towards one "side" of the molecule. The molecule is NONPOLAR!

#### Polar?

- \* POLAR BONDS? YES Even though C-H bonds are nonpolar, we still have a polar C-F bond.
- \* GEOMETRY? Tetrahedral, however all the bonds are not the same. We expect electrons to be pulled towards fluorine, resulting in a POLAR molecule.

# CH2 F2. :F: C: 4 F: 772=14 H: 172=2 T: F:

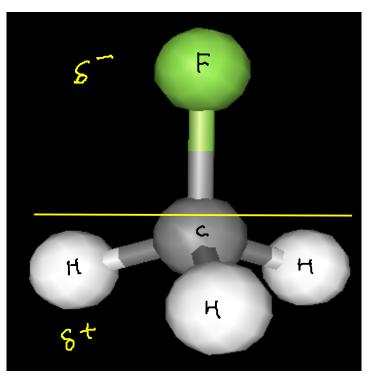
#### Polar?

- \* POLAR BONDS? YES Even though C-H bonds are nonpolar, we still have a polar C-F bond.
- \* GEOMETRY? Tetrahedral, but in three dimensions the fluorine atoms are on one side of the molecule, while the hydrogens are on the other. Therefore, this will be POLAR.

# ••

#### Polar?

- \* POLAR BONDS? YES. C=O should be polar.
- \* GEOMETRY? LINEAR geometry, with the oxygens 180 degrees apart, so NONPOLAR.

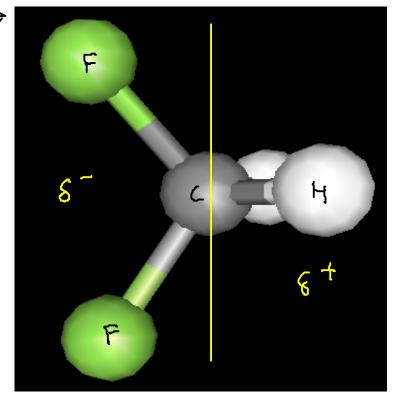


# $\leftarrow$ CH $_3$ F "fluoromethane"

Fluorine is able to pull electron density through the molecule, as it is being opposed by much less electronegative hydrogen atoms.

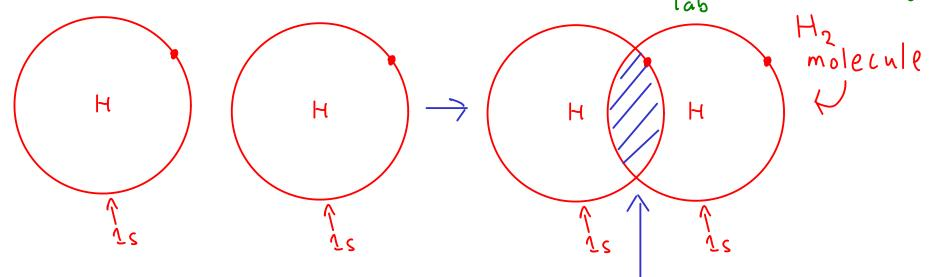
# "difluoromethane" $(H_2F_2 \longrightarrow)$

In 2D, the fluorine atoms : F: appear to be on the opposite sides of the H - C - H molecule, but in 3D they are on the same side.



## VALENCE BOND THEORY

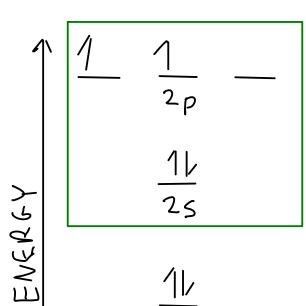
- an attempt to explain why molecules behave in the way that the VSEPR model predicts.
- Describes the formation of bonds in terms of the OVERLAP of ORBITALS from the bonding atoms.
  - Bonds are formed when two atoms are close enough together so that their ORBITALS OVERLAP (share the same space).
  - Each SET of overlapping orbitals can contain at most a total of TWO electrons. So, two orbitals with one electron each may bond. An orbital with two electrons can only bond with an EMPTY orbital (This is called a COORDINATE COVALENT BOND.) \* Ag\* with: NH3... the cleanur in the AgCI lab



These 1s orbitals overlap to form what we call a "sigma bond" with overlap BETWEEN the two atomic nuclei.

## Hybridization

- Look at carbon's electron configuration:

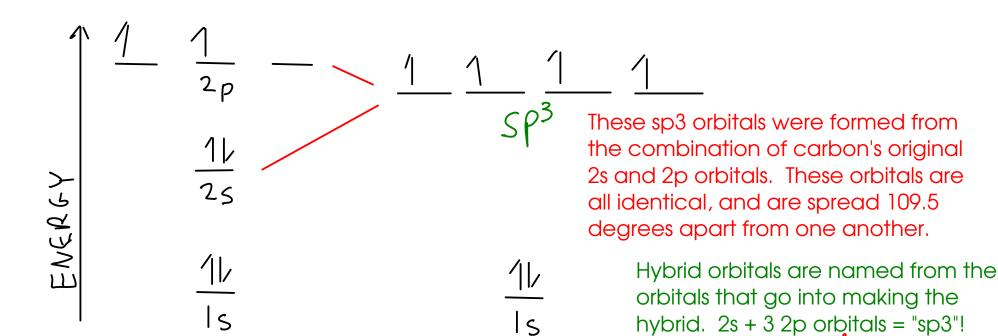


valence

You would expect that carbon would form several different kinds of bonds in a molecule like methane. But, methane's bonds are experimentally all identical. How does carbon form the four equivalent C-H bonds we see in methane?

We observe that these bonds are IDENTICAL! Same bond energy, distance, and angle.

- In valence bond theory, atomic orbitals can COMBINE to make new orbitals that can then go on to bond with other molecules.
- When orbitals combine to make HYBRID ORBITALS, ...
  - 1) The overall NUMBER OF ORBITALS does not change.
  - The overall NUMBER OF ELECTRONS around the atom does not change
  - The energy of the orbitals is between the energies of the orbitals that combine.



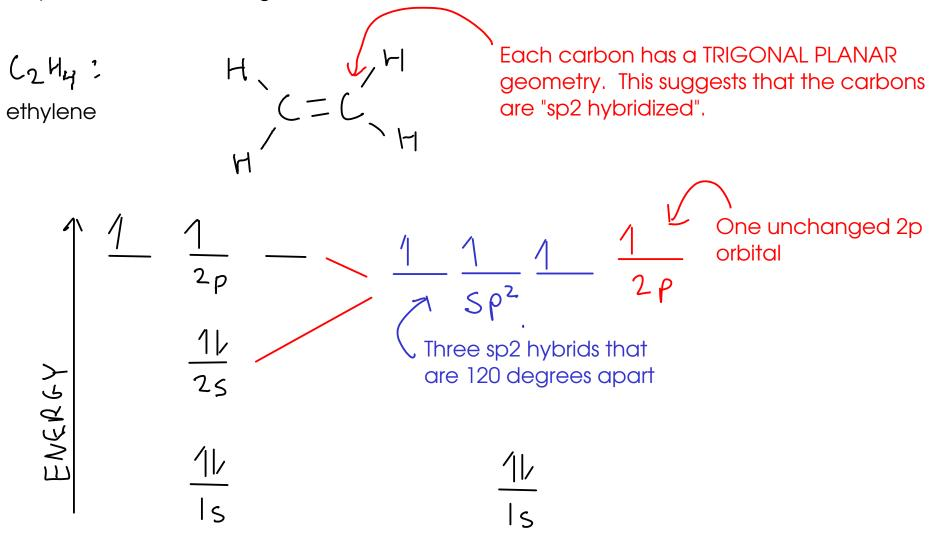
p392: picture of hybrids

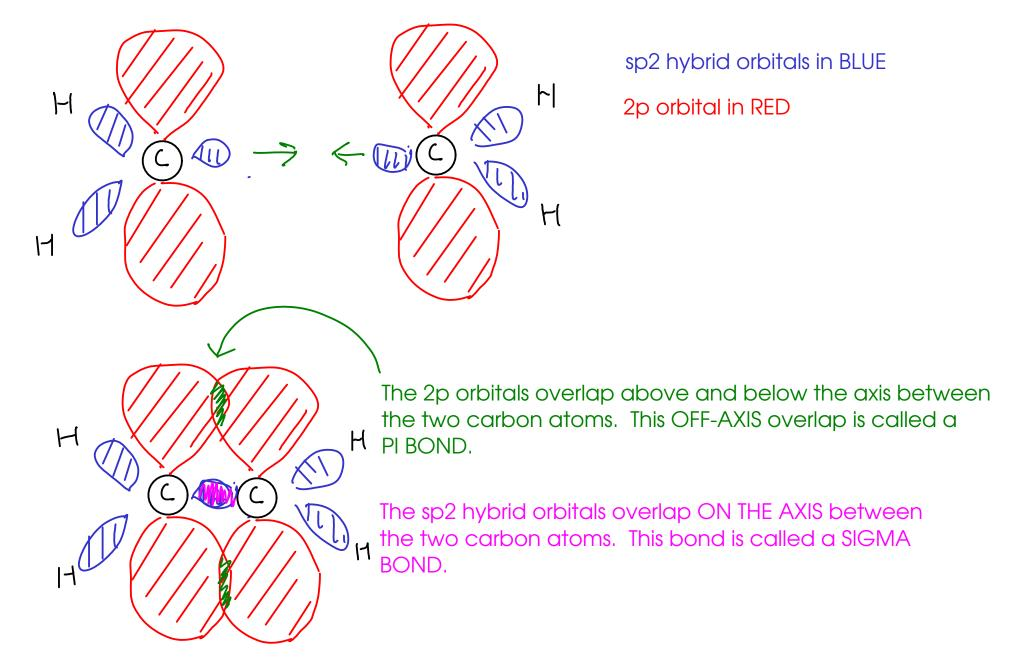
## Types of hybrid orbitals:

•		
Hybrid type	Number of orbitals	Molecular shape
sp	2	linear
sp2	3	trigonal planar
sp3	4	tetrahedral (or derivatives)
sp3d	5	trigonal bipyramidal (or derivatives)
sp3d2	6	octahedral (or derivatives)

p392: picture of hybrids

- Valence bond theory provides an explanation of multiple (double and triple) bonding that explains some interesting observations about these kinds of bonds.





As you can see, the carbon-carbon double bond in ethylene is made up of TWO DIFFERENT KINDS OF BONDS!

# Some notes on sigma and pi bonds:

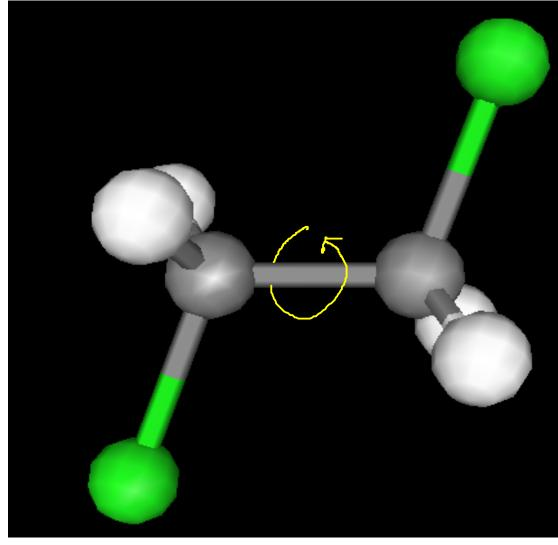
- SIGMA bonds are formed when orbitals overlap along the axis between two atoms. These bonds have good overlap between the bonding orbitals, meaning that they are strong. Single bonds are always sigma bonds. Double and triple bonds contain one sigma bond each.
- PI bonds are formed when off-axis orbitals (usually p orbitals) overlap. Since the overlapping orbitals do not face each other as in the sigma bond, the overlap in pi bonds tends to be poorer than in sigma bonds. As a result, pi bonds tend to be weaker than sigma bonds. Double bonds contain a single pi bond, and triple bonds contain two pi bonds.\*
  - \*Experimentally, we observe that the bond energy of the C=C bond is less than the bond energy of two C-C bonds. This suggests that the second bond in a double bond is different from the first!
- Molecules may rotate around SIGMA bonds, since rotation around the axis between two atoms will not affect the overlap and break the bond. Off-axis PI BONDS prevent rotation because rotation would break the pi bond.

- Consider this molecule:  $(U_1U_1)_2$ 

... are these two structures different?

No! The molecule is free to rotate around the C-C single (sigma) bond, and we do not observe two different versions of 1,2-dichloroethane. Both of the forms drawn above are equivalent.

# $(CH_2CI)_2$



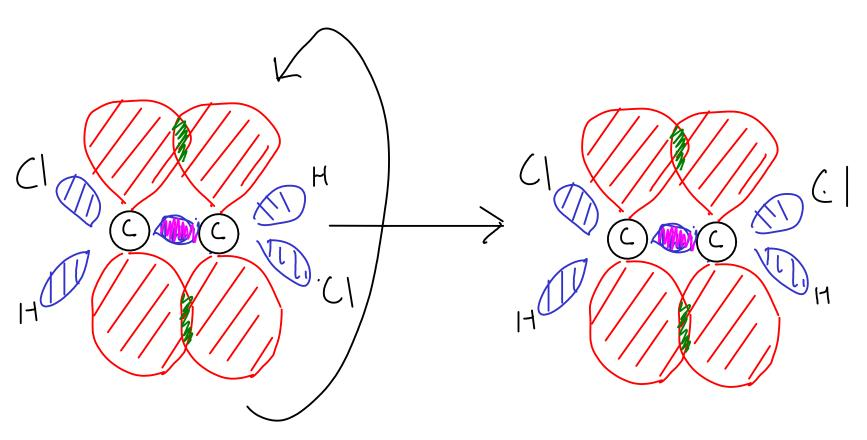
The molecule is free to rotate about the carbon-carbon bond!

... now consider "1,2-dichloroethene": 
$$(CHCI)_{2}$$

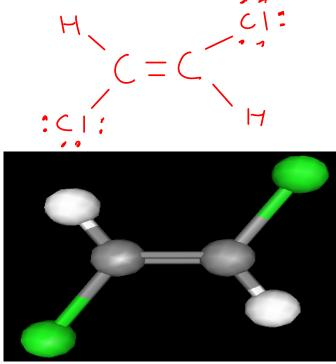
... are these two structures different?

YES! The two carbon atoms in these structures are held together by a DOUBLE BOND, which contains a pi bond. The molecule cannot rotate around the C=C double bond without breaking the pi bond, so the form with the two chlorine atoms on opposite sides cannot freely flip over to the form with the chlorine atoms on the same side.

These two Lewis structures actually represent DIFFERENT MOLECULES. They are called ISOMERS, since they have the same chemical formula but different arrangements of atoms.



For this rotation to take place, the PI BOND must break and then re-form!

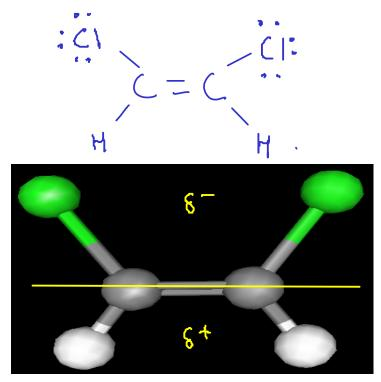


trans 1,2-dichloroethene

**BOILING POINT: 47.5 C** 

POLARITY: NONPOLAR (0 D dipole moment)

DENSITY: 1.26 g/mL



cis 1,2-dichloroethene

**BOILING POINT: 60.3 C** 

POLARITY: POLAR (1.9 D dipole moment)

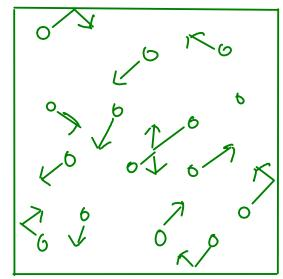
DENSITY: 1.28 g/mL

- \* As you can see, some of the properties of these two molecules are very different! The presence of the pi bond (part of the double bond) in each of these molecules means conversion from one form to the other requires a chemical reaction instead of a simple rotation.
- \* Double (and triple) bonds prevent rotation and "fix" the structure of a molecule. This is easily explained by valence bond theory!

#### **SOLIDS AND LIQUIDS**

- Here's a brief review of the atomic picture or gases, liquids, and solids

## **GASES**



# Kinetic theory says ...

- \* Gas molecules are small compared to the space between them.
- \* Gas molecules move in straight lines until they hit another gas molecule or the walls of the container.
- \* There are no attractive or repulsive forces between gas molecules except during a collision.
- \* When gas molecules collide, energy may be transferred, but no energy is lost as heat.
- \* The temperature of a gas is proportional to the average kinetic energy of the gas molecules. ... Kinetic energy depends

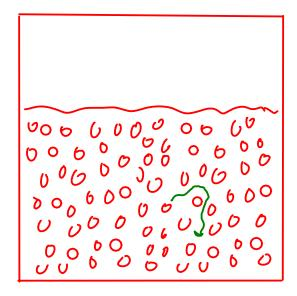
Gases are FLUID, COMPRESSIBLE, and DIFFUSE (NOT DENSE)!

variable volume!

Ex = 1 2 my2

- The properties of different gases are very similar to one another. At moderate conditions, different gases obey the simple IDEAL GAS EQUATION.

#### LIQUIDS



- \* Molecules are much closer together than in the gas phase.
- \* Molecules are free to move around each other, but there is much less freedom of motion than in the gas phase
- \* Molecules in the liquid state are held together by attractive forces that we will call INTERMOLECULAR FORCES

Liquids are FLUID, DENSE, and INCOMPRESSIBLE!



- The properties of different liquids are often very different from one another, Compare liquids like water and motor oil, which are different enough so that they won't readily mix with one another!